



Nowgong College (Autonomous)

Examination Form Fill Up Notice

PG First Semester End Term Examination 2021

(M.A. in Assamese, Education, English, Geography, History, Philosophy and
M.Sc. in Botany, Chemistry, Geography, Zoology)

This is for information of all concerned that the Examination Form fill up process of Nowgong College (Autonomous) for the students of PG 1st Semester, Regular-2021 Batch (*M.A. in Assamese, Education, English, Geography, History, Philosophy and M.Sc. in Botany, Chemistry, Geography, Zoology*) will be done through online mode and the portal will be made live from 04.00 P.M. of 7th of December 2021. After filling up the Online Examination Form, the students shall have to take printouts of the submitted Form as well as Payment Transaction Slip and submit both to the college office along with the photocopy of Marks-sheet/Grade-sheet of last examination passed and Registration Certificate of the Board/University last attended.

The students are requested to go through the User Manual prepared for the purpose before filling up their online examination forms. The details of schedule, portal, fee structure etc. are given below.

Schedule

1. Online Form Fill up: From **07/12/2021** to **13/12/2021**
2. Last date of submission of hardcopy to college office: **14/12/2021**.

Portal for Form Fill Up

<https://edu.nep20vms.online/login>

Fee Structure:

1. M.A. in Assamese, Education, English, History and Philosophy: Rs. 1500/-
2. M.A. in Geography: Rs. 2500/-
3. M.Sc. in Botany, Chemistry, Geography and Zoology: Rs. 2500/-

Link For Tutorial Videos

1. http://bit.ly/Examination_Form_fillup
2. bit.ly/Examination_Formfillup

This is issued with the approval of the Principal & Chief Controller of Examinations, dated 7th December 2021.

Controller of Examinations
Nowgong College (Autonomous)



Nowgong College (Autonomous)

User Manual for Filling the Online Examination Form

PG First Semester End Term Examination 2021

(M.A. in Assamese, Education, English, Geography, History, Philosophy and
M.Sc. in Botany, Chemistry, Geography, Zoology)

A. Before proceeding to apply, read this Manual carefully and please ensure that you have:

- Scanned copy of applicant's recent passport size photograph
- Scanned copy of applicant's signature
- Debit/Credit card or online banking details for making the payment
- Create an email account if you already don't have one
- You must give a mobile number during the process. If you don't have mobile number, please enter your guardian's mobile number for any further correspondence in this regard.

B. Instructions for filling the ONLINE EXAMINATION FORM

1. Visit the College portal at <https://edu.nep20vms.online/register>
2. Fill-Up your details-Your First Name, Last Name, Email ID, Mobile No, Select a Degree from the drop down menu, **create a password** and click **Register** as shown below.

Nep2020vms Education

Register a new student

Enter your first name*

Enter your last name*

Please Select a Degree *

+91 Mobile Number

Enter your email*

Enter a password*

Re-type Password*

[I already have a membership](#)

Register

All the Degrees offered by the college will appear in the drop down menu. Please select the particular degree that you are appearing as shown below

Nep2020vms Education

Register a new student

Enter your first name*

Enter your last name*

Please Select a Degree *

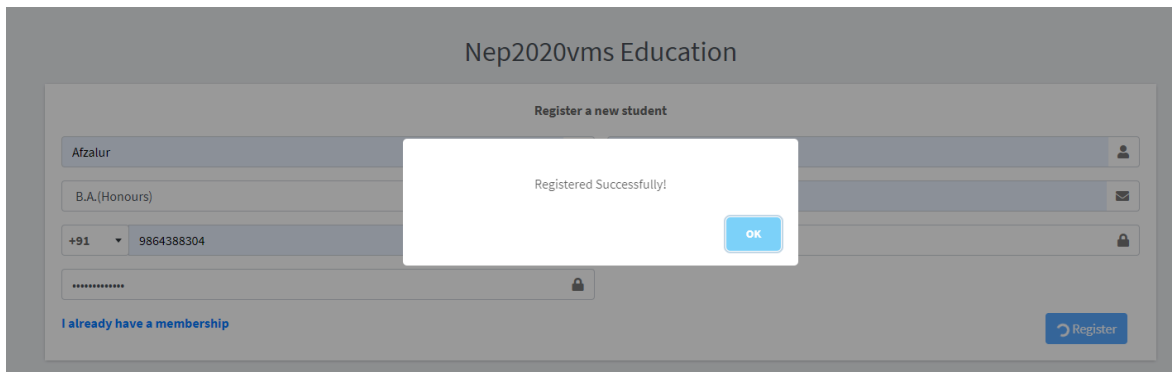
- B.A.(Honours)
- B.A.(Regular)
- B.Sc. (Honours)
- B.Sc. (Regular)
- B.Com (Honours)
- B.Com (Regular)
- BMLT (B. Voc.)
- NHCS (B.Voc.)
- PHCH (B.Voc.)
- M.A. (Assamese)**
- M.A.(Education)
- M.A.(English)
- M.A.(History)
- M.A.(Philosophy)
- M.Sc.(Botany)
- M.Sc.(Chemistry)
- M.Sc.(Zoology)

Enter your email*

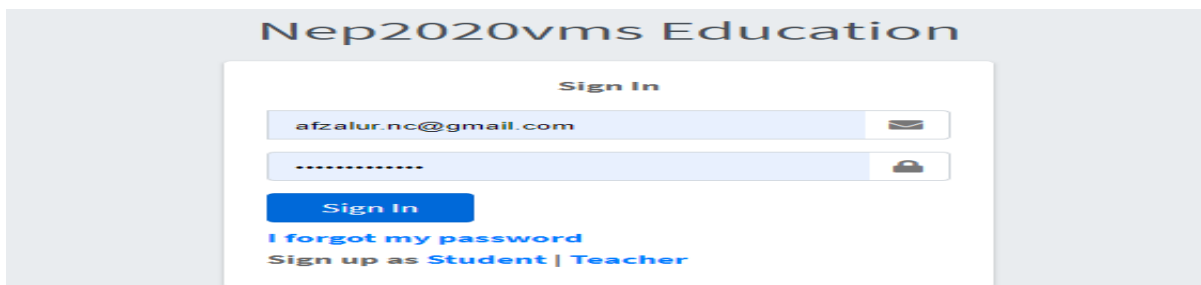
Enter a password*

Register

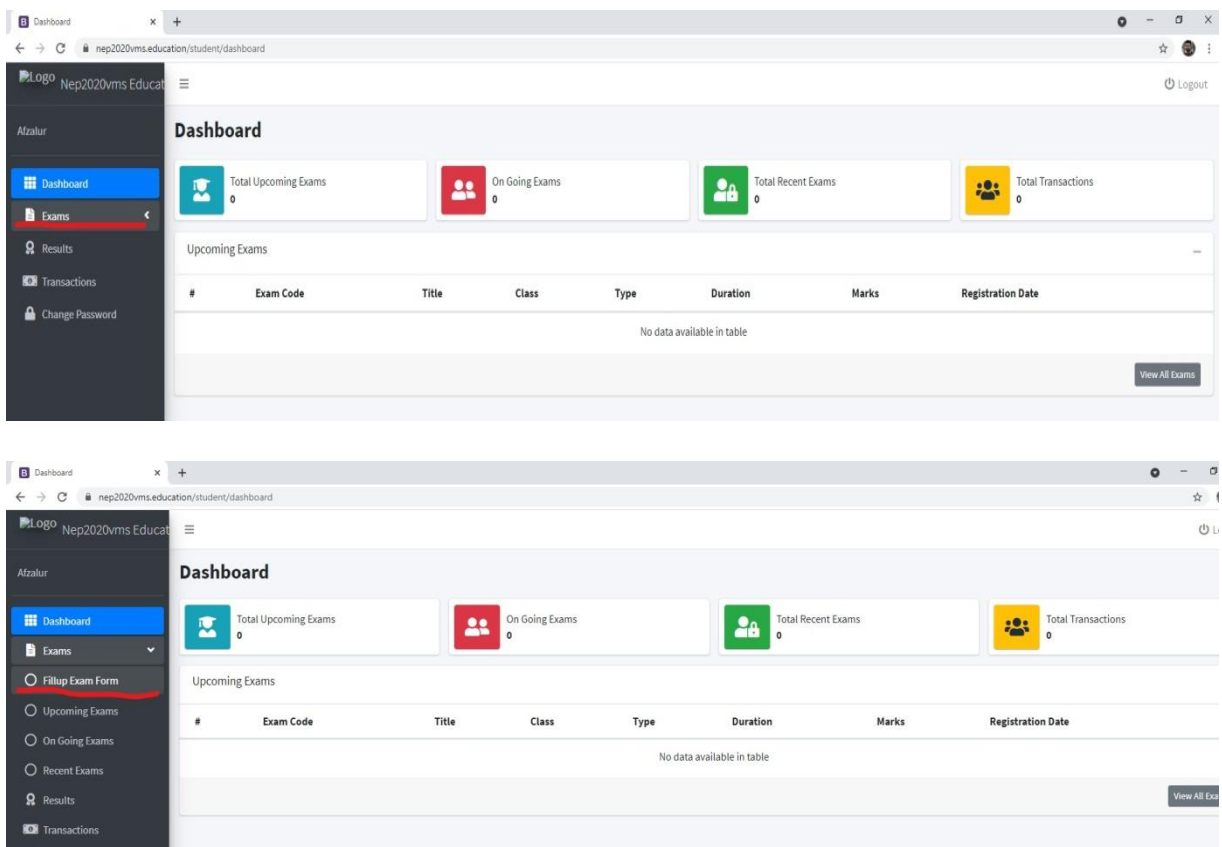
3. **Remember your Email Id and Password.** These will be required for further proceedings. Once you click **Register**, a pop-up menu will appear as **'Registered Successfully'**. Please click **Ok** as shown below-



4. Once you are Registered Successfully, you will be directed to **Sign In** page. Enter your Email ID and Password and Click **Sign In** as shown below-



5. After sign in, Dashboard will appear before you. On the left side of the dashboard page Click on **Exams**, then click **Fillup Exam Form** as shown below.



6. Once you Click **Fillup Exam Form, Registration Exams** page will appear. This page will show all the Degrees. Please click **Register** appeared on the right end side of that degree in which you are appearing. **Suppose, if you are appearing M.A. (Assamese), then click Register appeared in right end side of M.A. (Assamese) as shown below**

Registration Exams							
#	Exam Code	Title	Type	Duration	Marks	Amount	Action
26	M.A.(Assamese)	M.A.(Assamese)	practice		100.00	1500.00	Register
27	M.A.(Education)	M.A.(Education)	practice		100.00	1500.00	Register
28	M.A.(English)	M.A.(English)	practice		100.00	1500.00	Register
29	M.A.(History)	M.A.(History)	practice		100.00	1500.00	Register
30	M.A.(Philosophy)	M.A.(Philosophy)	practice		100.00	1500.00	Register
31	M.Sc.(Botany)	M.Sc.(Botany)	practice		100.00	2500.00	Register
32	M.Sc.(Chemistry)	M.Sc.(Chemistry)	practice		100.00	2500.00	Register
#	Exam Code	Title	Type	Duration	Marks	Amount	Action

7. Next, the **Exam Form** will appear before you. Fill up all the details carefully as shown below.

Name		GU Registration No
Father Name		Nationality
Mother Name		Email ID
Choose Gender		Contact No.(Whatsapp)
Date Of Birth	dd-mm-yyyy	Contact No.
Corresponding Address		Upload Photo
Corresponding Address		Choose File No file chosen
Choose Caste		Permanent Address
Last Exam Passed		Religion
Total Marks Obtained on Last Exam		Last Exam Board/University
Domicile State		Existing Student Id Card No.
Choose Income Category		Distance From Home in (KM)
Course Details		Upload Signature
Choose Session		Choose File No file chosen
	Choose Semester	

(Important: The students who passed their UG degree from Universities other than Gauhati University don't have GU Registration Number yet. Hence, write A/F in place of 'GU Registration No'.

In place of 'Existing Student ID Card No.' please write the eight digit Id no. printed in your college Id card. In case, you don't get college Id card, please contact College office to get the same.)

8. Scroll Down the page and enter **Course Details** from the Drop down menu. **Choose Session** as 2021-2022, **Choose Semester** I and **Choose Academic Level** as **Postgraduate** as shown below.

Upload Signature
Choose File No file chosen

Course Details

Choose Session Choose Semester

Academic Level

Choose

Submit

9. Once you choose Postgraduate as Academic Level, the field for **Choose Degree** will appear. Please select the Degree you are appearing as shown below.

Course Details

2020-2021 I

Academic Level

Post Graduate

M.A.(Education)

Choose Degree

M.A. (Assamese)

M.A.(Education)

M.A.(English)

M.A.(History)

M.A.(Philosophy)

M.Sc.(Botany)

M.Sc.(Chemistry)

M.Sc.(Zoology)

10. After **Choosing Degree**, the field for **Choose Class** will appear by default. The Coding of Classes are like-

MAASSA = M.A. (Assamese),	MAEDUC= M.A. (Education)
MAENGL= M.A. (English),	MAGEOG= M.A. (Geography)
MAHIST= M.A. (History),	MAPHIL= M.A. (Philosophy)
MSBOTA= M.Sc. (Botany),	MSCHEM= M.Sc. (Chemistry)
MSGEOG= M.Sc. (Geography),	MSZOO= M.Sc. (Zoology)

Please select the Class from the Drop Down Menu as shown below

Course Details

2020-2021 I

Academic Level

Post Graduate

M.A.(Education)

Choose Class

Choose Class

MAEDUC

Wait Till Submit Button Show and Recheck the Form

11. Once you fill up the above details, **Choose course and Choose subject** will appear below the page. **Please select all the courses that will appear as shown below.**

Choose Course ☒ Core-1 (Theory) ☒ Core-2 (Theory) ☒ Core-3 (Theory) ☒ Core-4 (Theory) ☒ VAC

Choose Subject

Core-1 (Theory)
☒ Education

Core-2 (Theory)
☒ Education

Core-3 (Theory)
☒ Education

Core-4 (Theory)
☒ Education

VAC
☒ Education

[Submit](#)

Wait Till Submit Button Show and Recheck the Form

12. As you select your courses, the **Choose Paper** will appear next by default. **Please check whether the papers are correct or not.** Then Click on **Submit** button as shown below.

Choose Course ☒ Core-1 (Theory) ☒ Core-2 (Theory) ☒ Core-3 (Theory) ☒ Core-4 (Theory) ☒ VAC

Choose Subject

Core-1 (Theory)
☒ Education

Core-2 (Theory)
☒ Education

Core-3 (Theory)
☒ Education

Core-4 (Theory)
☒ Education

VAC
☒ Education

Choose Paper

Education
☒ PG-EDUC-1016: Sociological Foundations of Education

Education
☒ PG-EDUC-1026: Psychological Perspectives of Education

Education
☒ PG-EDUC-1036: Comparative Education

Education
☒ PG-EDUC-1046: Educational Technology

Education
☒ PG-EDUC-1054: Group Discussion & Co-curricular Activities

[Submit](#)

13. After submitting, the **Form** will appear as shown below.



Nowgong College (Autonomous)
Examination Form for the Session 2020-2021
PG First Semester End Term Examination, 2020 (To be held in 2021)
Regular Student

Application : 280421012716
GU Registration No : 1234556
Student ID : NCMAEDUC-2020-73906059
Examination : M.A.(Education)-SEM-I-2020



Personal Details of the Candidate

Name : PG Test form	Caste : GEN
Father's Name : yyyyyyyyyyyyyy	Religion : Islam
Mother's Name : xxxxxxxxxxxx	Date of Birth : 1111-01-01
Gender : Male	Domicile State : Assaam
Contact No.(Whatsapp) : 9864388304	Nationality : Indian
Contact No. : 9864388304	Email ID : afzalurhmn@gmail.com
Last Exam Passed : B.A.	Last Exam Board/University : AHSEC

Address Details of the Candidate

Corresponding Address	Permanent Address
------------------------------	--------------------------

14. Scroll down the **Form** and Click on **Pay Now** appeared at the bottom of the Form.

Degree Details of the Candidate

Session : 2020-2021	Degree Type : Post Graduate
Semester : I	Name of the Degree : M.A.(Education)

Course Details

Course	Paper
Core-1 (Theory)	PG-EDUC-1016: Sociological Foundations of Education
Core-2 (Theory)	PG-EDUC-1026: Psychological Perspectives of Education
Core-3 (Theory)	PG-EDUC-1036: Comparative Education
Core-4 (Theory)	PG-EDUC-1046: Educational Technology
VAC	PG-EDUC-1054: Group Discussion & Co-curricular Activities

Examination Fee Details

Sl.no.	Head	Fee (in Rs)
1	Examination Fee	1500.00

Note: Please take a printout of this examination form and submit it to the College office along with the payment receipt, Marks-sheet/Grade-sheet of last examination passed and Registration Certificate of the last Board/University. In case of any query or correction in the submitted form, please contact to the Controller of Examinations, Nowgong College (Autonomous).



15. Complete the payment process using **Debit/Credit card** or **Net Banking**. Images are shown below.

Browser address: nep2020vms.education/subscribe-process/1471

PayU Form

Mandatory Parameters

Amount:	1519	First Name:	PG Test form
Email:	afzalurrhmn@gmail.com	Phone:	9864388304

PAY ₹1519.00

9864388304 | afzalurrhmn@gmail.com [Show Details](#)

Payment Options : Cards (Credit/Debit)

Cards | Banks

Credit / Debit Card Number

Expiry (MM/YY) | CVV

Name on Card

Verified by VISA | MasterCard SecureCode | GeoTrust | PayU

16. After making successful payment, Go to your dashboard, **download the submitted Form and Payment Transaction Slip** as shown below. Take printouts of both and submit to the College Office along with the photocopy of Marks-sheet/Grade-sheet of last examination passed and Registration Certificate of the Board/University last attended.

Browser address: nep2020vms.education/student/exams/registration-exams-form/26

Logo Nep2020vms Educat

Aaaaaafzalur test NHCS

Dashboard

Exams

Results

Transactions

Change Password

Download Exam Form

Exam Form

PG Test form	1234556
XXXXXXXXXX	Indian
XXXXXXXXXX	afzalurrhmn@gmail.com
Male	9864388304
Date Of Birth	9864388304
01-01-1111	Upload Photo
Corresponding Address	Choose File photo.JPG
Nowgong College, Nagaon, Assam, Pin-782001	Permanent Address
GEN	Rupahi, Nagaon, Assam, Pin-782125
B.A.	Islam